

VRU-M1R-BAC

VAV-Universal, modular control solution with integrated Δp sensor for polluted media. Can be combined with damper actuator optimally suited to the room pressure application. Field of application: technical building equipment, HVAC systems

• Application: Room pressure control in comfort and sensitive areas

- Functional range differential
- pressure -75...75 Pa
- suitable for ...-VST actuator

· Control modulating, communicative, hybrid

• Communication via BACnet MS/TP, Modbus RTU, Belimo MP-Bus or conventional control

Technical data





Electrical data	Nominal voltage	AC/DC 24 V				
	Nominal voltage frequency	50/60 Hz				
	Nominal voltage range	AC 19.228.8 V / DC 21.628.8 V				
	Power consumption in operation	1.5 W				
	Power consumption for wire sizing	2 VA plus connected VST actuator				
	Power consumption for wire sizing note	Imax 20 A @ 5 ms, incl. actuator				
	Connection supply / control	Terminals 2.5 mm ²				
	Sensor input S1	Connection of external sensor (passive / active / switch)				
	Actuator Connection (I) (M)	AC/DC 24 V, PP-Link for VST actuator				
Data bus communication	Communicative control	BACnet MS/TP				
		Modbus RTU MP-Bus				
	Number of nodes	BACnet / Modbus see interface description				
	Number of nodes	MP-Bus max. 8				
Functional data	Operating range Y	210 V				
	Input Impedance	100 kΩ				
	Operating range Y variable	0.510 V				
	Position feedback U note	Max. 0.5 mA				
	rosition recubick o note	Options: Δp / Position				
	Position feedback U variable	010 V				
		Start point 08 V				
		End point 210 V				
	Override control	z1 motor stop / damper OPEN (AC/DC 24 V) z2 damper CLOSE / MAX (AC/DC 24 V)				
	Parametrisation	via Belimo Assistant App / PC-Tool				
Measuring data	Measuring principle	Belimo M1R, diaphragm sensor				
	Installation position	position-independent, no zeroing necessary				
	Functional range differential pressure	-7575 Pa				
	Accuracy differential pressure	±0.25 Pa				
	Burst pressure	±7 kPa				
	Condition measuring air	050°C / 595% RH, non-condensing				
	Pressure tube connection	Nipple diameter 5.3 mm for pressure tube (5 mm inner diameter)				
Safety data	Protection class IEC/EN	III, Safety Extra-Low Voltage (SELV)				
	Protection class UL	III, Safety Extra-Low Voltage (SELV)				
	Power source UL	Class 2 Supply				

IP42

Degree of protection IEC/EN



afety data	Degree of protection NEMA/UL	NEMA 1
	Enclosure	UL Enclosure Type 1
	EU Conformity	CE Marking
	Certification IEC/EN	IEC/EN 60730-1
	UL Approval	cULus according to UL60730-1, CAN/CSA E60730-1
	UL 2043 Compliant	Suitable for use in air plenums per Section 300.22(C) of the NEC and Section 602 of the IMC
	Mode of operation	Туре 1
	Rated impulse voltage supply / control	0.8 kV
	Pollution degree	2
	Ambient humidity	Max. 95% RH, non-condensing
	Ambient temperature	050°C [32122°F]
	Storage temperature	-4080°C [-40176°F]
	Servicing	maintenance-free
Weight	Weight	0.30 kg

Safety notes

Product features

· The device must not be used outside the specified field of application, especially not in aircraft or in any other airborne means of transport. Only authorised specialists may carry out installation. All applicable legal or institutional installation regulations must be complied during installation. The device may only be opened by lifting the cover. It does not contain any parts that can be replaced or repaired by the user. The device contains electrical and electronic components and must not be disposed of as household refuse. All locally valid regulations and requirements must be observed. Application The VAV universal controller VRU-M1R-BAC is used in the comfort area as well as in sensitive working areas with contaminated media for room pressure applications. Pressure measurement The integrated M1R differential pressure sensor is suitable for detecting very small pressure differences. The maintenance-free sensor technology enables a wide range of applications in the HVAC comfort area: office, hotel, etc. and in sensitive work areas: hospital rooms, clean rooms, etc. Actuators For the various applications and damper designs, the damper manufacturer has various actuator variants with running times of 2.5...120 s available. **Control function** Room pressure control (RP) and room pressure cascade control (RPC), description see

application library

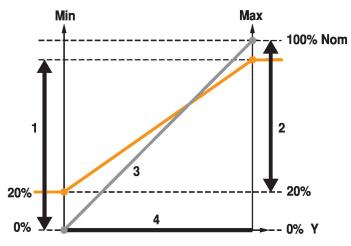


Application room pressure control (RP)	Room pressure control (RP) for rooms with switchable or variable Δp value P'minP'max via a continuous command variable (analogue or bus).
	Application A) - with non-critical room leakage rate
	Rooms with non-critical leakage rates / overflows, room pressure controller acting on supply or extract air dampers.
	Application B) - with low room leakage rate
	Rooms with low leakage rates / overflows, room pressure controller acting on bypass damper mounted parallel to the VAV unit.
	Description see application library
	P'nom
	OEM specific calibration parameters: 575 Pa
	P'max
	Maximum operating pressure, adjustable 20100% of P'nom
	P'min
	Minimum operating pressure, adjustable 0100% of P'nom
	Room pressure mode
	Switchable: negative / positive pressure via Belimo Assistant App or BACnet/Modbus
Application room pressure cascade control (RPC)	Room pressure cascade control (RPC) for rooms with low leakage rates / overflows acting on volume flow controller, with switchable or variable Δp value P'minP'max via a continuous command variable (analogue or bus).
	P'nom
	OEM specific calibration parameters: 575 Pa
	P'max
	Maximum operating pressure, adjustable 20100% of P'nom
	P'min
	Minimum operating pressure, adjustable 0100% of P'nom
	Room pressure mode
	Switchable: negative / positive pressure via Belimo Assistant App or BACnet/Modbus
Demand Control Ventilation (DCV)	Output of the demand signal (damper position) to the higher-level automation system - DCV function (Fan Optimizer).
Bus operation	Thanks to the multi-bus functionality of the VRUBAC, the VAV universal controllers can be easily integrated into a bus system. The communication interface is defined on the system using the Belimo Assistant App: BACnet MS/TP, Modbus RTU, Belimo MP-Bus.
	A hybrid mode is optionally available for BACnet MS/TP and Modbus RTU, bus connection combined with analogue control.
	In bus mode, a sensor (010 V / passive) can optionally be connected, e.g. a temperature sensor or a switching contact, for integration into the higher-level bus system.
MP-Bus application Compatibility mode:	The VRUBAC is based on the new Belimo MP data pool model.
Standard / VRP-M	If the VRUBAC is used as a VRP-M replacement in an existing MP-Bus system, the VRUBAC can be set to the VRP-M function with the compatibility mode parameter. See instructions: VAV-Universal - MP-Bus Existing system: Replace VRP-M with VRUBAC.



Operating settings see application library

Operating settings Min / Max / Nominal



Nominal value (OEM setting) Nom Adjustment range Min 1 Adjustment range Max 2 Feedback U 0...100% Nom 3 Control Y Min...Max 4

Operating and service tools

Smartphone with Belimo Assistant App - contactless operation via the integrated NFC interface. PC-Tool (ZTH EU) - can be locally plugged into the service socket or remotely via MP connection.

Accessories

Electrical accessories	Description	Туре		
	Dummy plug for VST connector plug, Multipack 25 pcs.	ZG-VRU01		
Tools	Description	Туре		
	Service Tool, with ZIP-USB function, for parametrisable and communicative Belimo actuators, VAV controller and HVAC performance devices	ZTH EU		
	Belimo PC-Tool, Software for adjustments and diagnostics	MFT-P		
	Belimo Assistant App, Smartphone app for easy commissioning, parametrising and maintenance	Belimo Assistant App		
	Converter Bluetooth / NFC	ZIP-BT-NFC		
	Complete functions ZIP-BT-NFC as of production date 2019-10-15			
ectrical installation				



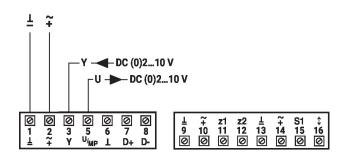
Supply from isolating transformer.

The wiring of the line for BACnet MS/TP / Modbus RTU is to be carried out in accordance with applicable RS-485 regulations.

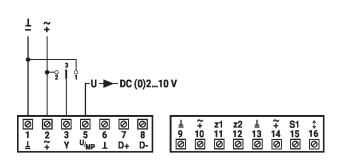
Modbus / BACnet: Supply and communication are not galvanically isolated. Connect earth signal of the devices with one another.



Wiring diagrams AC/DC 24 V, modulating (VAV)



AC/DC 24 V, contactor step control (CAV)



AC/DC 24 V, override control z1/z2

Ø
Ø
Ø
Ø
Ø
Ø
Ø
Ø
Ø
Ø
Ø
Ø
Ø
Ø
Ø
Ø
Ø
Ø
Ø
Ø
Ø
Ø
Ø
Ø
Ø
Ø
Ø
Ø
Ø
Ø
Ø
Ø
Ø
Ø
Ø
Ø
Ø
Ø
Ø
Ø
Ø
Ø
Ø
Ø
Ø
Ø
Ø
Ø
Ø
Ø
Ø
Ø
Ø
Ø
Ø
Ø
Ø
Ø
Ø
Ø
Ø
Ø
Ø
Ø
Ø
Ø
Ø
Ø
Ø
Ø
Ø
Ø
Ø
Ø
Ø
Ø
Ø
Ø
Ø
Ø
Ø
Ø
Ø
Ø
Ø
Ø
Ø
Ø
Ø
Ø
Ø
Ø
Ø
Ø
Ø
Ø
Ø
Ø
Ø
Ø
Ø
Ø
Ø
Ø
Ø
Ø
Ø
Ø
Ø
Ø
Ø
Ø
Ø
Ø
Ø
Ø
Ø
Ø
Ø
Ø
Ø
Ø
Ø
Ø
Ø
Ø
Ø
Ø
Ø
Ø
Ø
Ø
Ø
Ø
Ø
Ø
Ø
Ø
Ø
Ø
Ø
Ø
Ø
Ø
Ø
Ø
Ø
Ø
Ø
Ø
Ø
Ø
Ø
Ø
Ø
Ø
Ø
Ø
Ø
Ø
Ø
Ø
Ø
Ø
Ø
Ø
Ø
Ø
Ø
Ø
Ø
Ø
Ø
Ø
Ø
Ø
Ø
Ø
Ø
Ø
Ø
Ø
Ø
Ø
Ø
Ø<

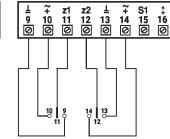
⊘ 5 ^{U/_{MP}}

Ø 3 Y

0

0

2 ~



Priority rule - Analog VAV control

- (a)
- 1. z1
- 2. z2
- 3. a) adaptation
- b) synchronisation
- 4. Y-modulating: min...max

(see override control z1/z2)

Override command 'damper CLOSE' over reference signal Y (in Mode 2...10 V): < 0.3 V = damper CLOSE > 0.3...2 V = V'min 2...10 V = V'min...V'max

Priority rule - Analogue CAV step control (b)

- 1. z1
- 2. z2
- 3. a) adaptation
- b) synchronisation
- 4. Y-steps: CLOSE-MIN-MAX

(see override comtrol z1/z2)

Contact 2-3 = MAX 3 uncoated = MIN Contact 1-3 = CLOSE (mode 2...10 V) MIN (mode 0...10 V)

Override control z1

Contact 11-9 = Motor STOP Contact 11-10 = Damper OPEN

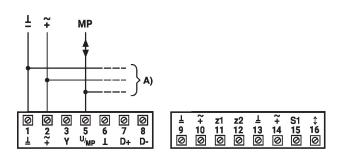
Override control z2

Contact 12-13 = Damper CLOSED Contact 12-14 = MAX

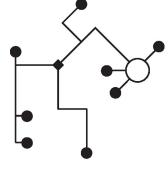
11/12 uncoated = priority rule a/b/c/d/e



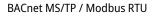
Functions with specific parameters (NFC) MP-Bus

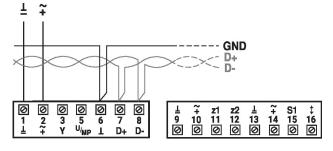


MP-Bus Network topology

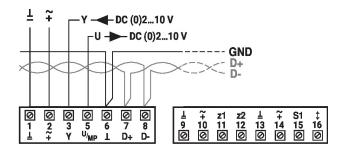


There are no restrictions for the network topology (star, ring, tree or mixed forms are permitted). Supply and communication in one and the same 3-wire cable • no shielding or twisting necessary • no terminating resistors required





BACnet MS/TP / Modbus RTU with analog setpoint (hybrid mode)



Priority rule MP-Bus control (c)

- 1. z1
- 2. z2
- 3. Bus watchdog
- 4. a) adaptation
- b) synchronisation 5. Y-step: actuator CLOSED /
- MIN / MAX
- 6. Bus override
- 7. Bus setpoint: min...max

A) additional MP-Bus nodes (max. 8)

Priority rule BACnet/Modbus

- control (d)
- 1. z1
- 2. z2
- 3. Bus watchdog 4. a) adaptation
- b) synchronisation
- 5. Bus override
- 6. Bus setpoint: min...max

Priority rule BACnet/ Modbus hybrid mode (e)

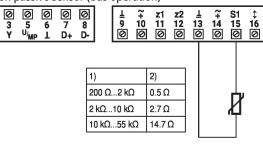
- 1. z1
- 2. z2
- 3. Bus watchdog
- 4. a) adaptation
- b) synchronisation
- 5. Bus override
- 6. Y-step: actuator CLOSE / MIN /
- MAX
- 7. Bus setpoint: min...max



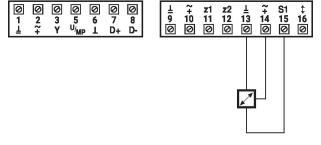
00

2 ∓

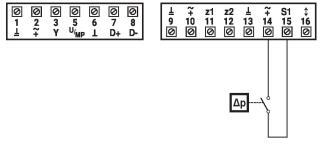
Connection passive sensor (bus operation)



Connection of active sensor (bus operation)



Connection switching contact (bus operation)



1) Resistance range 2) Resolution Compensation of the measured value is recommended Suitable for Ni1000 and Pt1000 Corresponding Belimo sensors 01DT-..

Possible input voltage range: DC 0...10 V (resolution 5 mV) Example:

- Active temperature sensors
- setpoint generator
- humidity sensor

Requirements switching contact: The switch must be capable of switching a current of 10 mA @ 24 V cleanly. Example:

- dP sensor

- window contact



Operating data

			Appli	cation	Tool			Authori- sation
Parameter/Function	Unit/Value	Function/Description/(Area)	Room pressure	Room pressure cascade affecting VAV	Assistant app	PC-Tool	ZTHEU	Expert/OEM
Overview								
Position	String	Plant designation (64 Z./ZTH 10 Z.)	Х	Х	r	r	r	
Series number	xxxxx-xxxx-xxx	Series number VRU	X		r	r	r	
Voltage source	24 V/-		X	X	r			
Туре	VRU-M1R-BAC		Х	X	r	r	r	
Application	Room pressure	Application setting	X		r	r	r	
Room-pressure cas- cade	OFF/ON/Quick ON	OFF ON: Function activated Quick ON: Activated with VAV fast run- ning actuators	(X)	X X	r	r	r	
Designation	String	Model designation damper (OEM, 16 Z.)	Х	Х	r	r	-	
Setpoint	Δp: Pa (ZTH: %)	Show live data	Х	Х	Х	Х	Х	
Actual value	Δp: Pa (ZTH: %)	Show live data	Х	Х	Х	х	Х	
Damper position	0100%	Show live data	X		Х	х	Х	
Override control	Auto/min./max./nom OPEN/CLOSE/Motor stop	Temporary override function (Tool override)	X X	(X)	x	х		
Actuator	Adaption, synchronisation	Trigger adaption, synchronisation	X		Х	x		E
Transmit setting data		System documentation	X	Х	х	х		
Save setting data		Save setting in file	X	X		х		
Trend display	Setpoint, actual value, damper position	Commissioning, validation, service	X		x	х		
Trend display	Setpoint, actual value	Commissioning, validation, service		X	X	Х		
Transmit trend data		Commissioning, validation, service	X	Х		х		
Diagnosis – Evaluation	Status							
Actuator	OK/not connected/Gear diseng extended	aged/Actuator blocked/Setting range	Х					
Sensor	OK/Δp sensor incorrectly conn measuring range/Δp sensor er	ected/Measuring value outside ror	X	Х				
Room pressure	OK/Setpoint not reached		X	X				
Bus	OK/Bus watchdog triggered		X	X				
Diagnosis – Installation	Unit/Value	Function/Description/(Area)						
Voltage source	 24 V/de-energised		Х	Х	х			
Operating time	 h	Device connected to supply	X	X	x	Х		
Active time	h	Device in motion	X		x	X		
Software Version		VRU - Firmware Version	X	Х	x	x	·	

Availability: VAV-Universal components incl. replacement devices are only available from manufacturers of VAV units (OEM). Authorisations: [E - Expert Mode] - Functionally relevant settings are only accessible via the Expert Mode of the Belimo Assistant App.

Legend

- Application supports function/Parameter Х
- r Tool: Read
- Tool: Write w _
- Tool: Does not support parameter Only visible in Expert Mode Е



			Appl	ication	Tool			Authori- sation
Parameter/Function	Unit/Value	Function/Description/(Area)	Room pressure	Room pressure cascade affecting VAV	Assistant app	PC-Tool	ZTHEU	Expert/OEM
VAV unit /Duct pressure con	ntrol damper – manufacturer parame	tere (OEM values - not variable)						
Application	Room pressure	Application setting	Х	Х	r	r	r	0
Designation	Text string	Model designation damper (16 Z.)	Х	X	r	r	-	0
P'nom	Pa	Nominal value Δp RP [575 Pa]	Х	X	r	r	r	0
SN actuator		Actuator serial number	Х		r	_	_	
Direction of rotation	ccw/cw	Actuator direction of rotation setting	Х		r/w	r/w	-	Е
Range of rotation	Adapted/programmed	Actuator adapted/programmed 3095°	X		r/w	r/w	-	E
Power on behaviour	No action/Synch. / Adaption	Actuator power-on behaviour	Х		r/w	r/w	-	E
NFC interface	ON/OFF	NFC communication for app access	X	Х		r	_	0
Configuration – Project spe	acific settings		-					
Position	Text string	Plant designation (64 Z./ZTH 16 Z.)	Х	Х	r/w	r/w	r	
max.	– – Pa (ZTH: %)	Δp step max. >P'min100% P'nom	X	X	r/w	r/w	r/w	
min.	– Pa (ZTH: %)	Δp step min. >0100% P'nom	X	X	r/w	r/w	r/w	
Room-pressure mode	Overpressure/Negative pres- sure	Room operating mode aseptic (+)/ septic (-)	X	Х	r/w	r/w	-	E
Application area	Extract air/Supply air	Mounting location for – Control butterfly valve or – Room pressure cascade: VAV unit with Cascade signal (secondary controller)	X	Х	r/w	r/w	_	E
Room-pressure cas- cade	OFF/ON/Quick ON	in connection with the room-pressure cascade ON: Function activated Quick ON: Activated with VAV fast runner	(X)	X X	r/w	r/w	_	E
Setpoint	Analogue/Bus	Analogue and hybrid mode/Bus	Х	Х	r/w	r/w	_	Е
Reference signal Y	210 V/010 V/adjustable	Control setting	Х	Х	r/w	r/w	_	Е
Feedback type	Δp/Position	Δp/Damper position	Х		r/w	r/w	_	Е
							C	

Setting U signal

Availability: VAV-Universal components incl. replacement devices are only available from manufacturers of VAV units (OEM).

2...10 V/0...10 V/adjustable

Authorisations: [E - Expert Mode] - Functionally relevant settings are only accessible via the Expert Mode of the Belimo Assistant App.

Legend

Х

х Application supports function/Parameter

r/w r/w

- r Tool: Read
- W Tool: Write
- Tool: Does not support parameter
- Е Only visible in Expert Mode

Feedback U

Е



Bus parameter

			Appl	cation	Tool			Authori- sation
Parameter/Function	Unit/Value	Function/Description/(Area)	Room pressure	Room pressure cascade affecting VAV	Assistant app	PC-Tool	ZTHEU	Expert/OEM
Configuration – Communi	cation							
Bus protocol	BACnet MS/TP/Modbus/MP ²⁾		X X	X 	r	r	r	E
Bus protocol	BACnet MS/TP							
MAC address	0127		Х	X	r/w	-	_	Е
Baud rate	9600//115200		Х	X	r/w	_	_	Е
Terminating resistor	OFF/ON		X	X	r/w	_	_	E
Instance number	04194304		X	Х	r/w	-	-	Е
Device name	VAV-Universal	(32 Z.)	Х	Х	r/w	-	_	Е
Max. master	0127		X	Х	r/w	_	_	E
Bus protocol	Modbus RTU							
Address	1247		Х	Х	r/w	-	_	Е
Baud rate	9600//115200		Х	Х	r/w	-	-	Е
Terminating resistor	OFF/ON		Х	Х	r/w	-	-	Е
Parity	1-8-N-2/E-1/0-1/N-1		X	Х	r/w		_	E
Bus protocol	MP-Bus ²⁾							
MP address	 PP/MP18 PP	PP (MP OFF)/MP18 PP (MP OFF)	Х	Х	r/w	r/w	_	E
Bus fail position	0%	0100% (minmax)	X	-	r/w	_	-	E
Compatibility mode	Default/VRP-M ¹⁾	Default: Belimo MP datapool device VRP-M: VRP-M replacement in existing MP system ¹⁾	X	_	r/w	r/w	-	E

Note:

¹⁾ Refer to instructions: VAV-Universal – MP-Bus existing system: Replace VRP-M with VRU-...-BAC

²⁾ In the room pressure cascade application, the room pressure controller can not be integrated in the MP-Bus system. MP address setting: PP!

Availability:

VAV-Universal components incl. replacement devices are only available from manufacturers of VAV units (OEM).

Authorisations:

[O - OEM, Manufacturer Mode] - VRU controllers are calibrated and parameterised by the unit manufacturer according to the application and project. These settings can only be changed by the manufacturer. [E - Expert Mode] - Functionally relevant settings are only accessible via

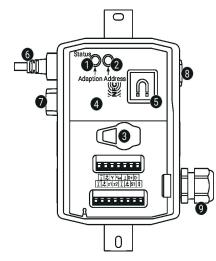
the Expert Mode of the Belimo Assistant App.

Legend:

- Х Application supports function/Parameter
- Tool: Read
- w Tool: Write
- Tool: Does not support parameter 0 Access only with OEM authorisation
- F Only visible in Expert Mode



Operating controls and indicators



1 Push-button and LED display green

On:	In operation (Power ok)
Flashing:	Pending status information Belimo Assistant App
Press button:	Triggers angle-of-rotation adaptation, followed by standard mode

2 Push-button and LED display yellow

Flashing:	MP addressing
Press button:	Confirmation of the addressing

3 Service plug

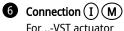
For connecting parametrisation and service tools

NFC interface 4

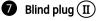
Belimo Assistant App, over NFC interface (Android) or with ZIP-BT-NFC converter for bluetooth connection (iOS and Android Phone)

5 Mounting plate

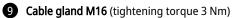
For ZIP-BT-NFC (magnet)



For ..-VST actuator



8 Connection Δp sensor 6 mm (tube inside diameter 5 mm)







Installation situation Mounting VAV-Universal control equipment:

The VAV-Universal set is assembled on the VAV unit in the factory by the VAV unit manufacturer, the actuator is connected to the VRU controller, set and calibrated.

Installation of the VAV unit:

The VAV unit must be installed according to the specifications of the VAV unit manufacturer.

Installation specification Δp sensor:

No restrictions, but it must be avoided that any condensation can run into the sensor and remain there.

Accessibility of control equipment:

Accessibility to the control equipment must be guaranteed at all times.

Cable gland M16x1.5, cable diameter 5...10 mm

Depending on the connection situation, the cable gland can be inserted in one of the M16x1.5 openings.

Removing the actuator:

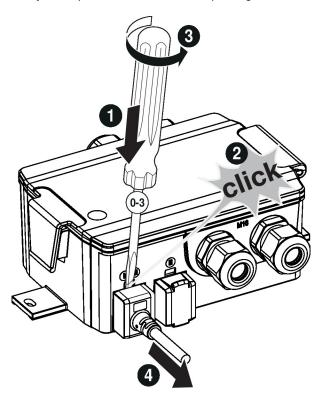
The connecting cable of the VST damper actuator can be removed from the VRU controller using a screwdriver (size 0...3) as shown in the illustration.

Application without actuator:

The unused connection socket (I)(M) can be sealed with a dummy plug ZG-VRU01, available as an accessory.

Replacing the actuator:

If the VST actuator is replaced during operation, the 24 V supply to the VRU controller must be briefly interrupted. This causes the corresponding actuator driver to be read in.





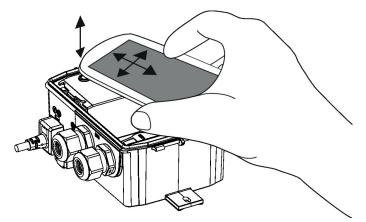
NFC connection Belimo devices marked with the NFC logo can be operated with the Belimo Assistant App.

Requirement:

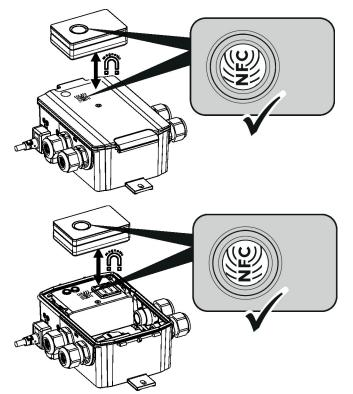
- NFC- or Bluetooth-capable smartphone
- Belimo Assistant App (Google Play & Apple AppStore)

Align NFC-capable smartphone on the device so that both NFC antennas are superposed.

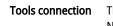
Connect Bluetooth-enabled smartphone via the Bluetooth-to-NFC Converter ZIP-BT-NFC to the device. Technical data and operation instructions are shown in the ZIP-BT-NFC data sheet.



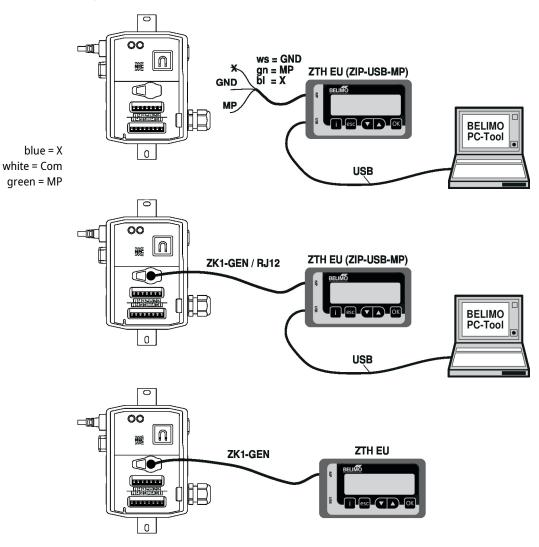
Converter ZIP-BT-NFC



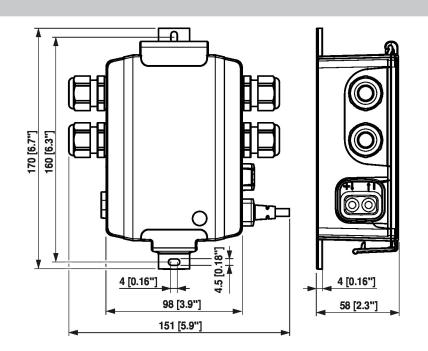




The device can be configured by ZTH EU via the service socket or by the Belimo Assistant App via NFC.



Dimensions





- Volumetric flow and pressure control from Belimo, product range overview
- Data sheets for VST-actuators
- VAV-Universal application description
- Tool connections
- Modbus Interface description
- Description Data-Pool Values
- BACnet Interface description
- Introduction to MP-Bus Technology
- Overview MP Cooperation Partners